



COMPOSITE FENCING

BOSTON

OUR ENGAGEMENTS



Driven by a pioneering spirit, we are proud to be the forerunners of co-extruded wood plastic composite.

This material with its exceptional properties has an unequalled durability, does not stain or discolour.

We use 95% recycled material in the manufacture of our wood composite, which allows us to store used plastics and carbon in a sustainable way.

Our wood fibres and dust are ethically and sustainably resourced, as they are residual flows from furniture production.

We design to last, that's our promise.







THE STONCEPT

Boston is an ecosystem of products designed to adapt to your environment, your needs and your desires. The posts are fixed in the ground, on a slab or low wall and the fence is easily assembled by interlocking.





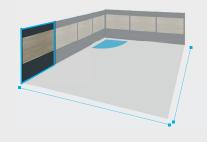




My Fence A SEAMLESS Plauuer EXPERIENCE

MyFencePlanner is our online tool that will allow you to design your project and get an indicative offer







I.
Draw the outline of the project

Unique supporttool in myfenceplanner is the possibility to search the address of the project and to draw the plan directly on a satellite image

2. Create your own fence.

All the collections are available and immediately find the style that suits

3.
Download the offer.

An estimate of the recommended retail price is available

En.myfenceplanner.com



MODERN P.9



COMBO P.13



URBAN P.17



PREMIUM P.11



NATURE P.15



CRIOS P.19



PAXOS P.23



CLARITY P.27



HERA P.21



LAMIA _{P.25}



OPEN P.29



MODERN



The MODERN slat's grooves carefully calibrated proportions create an elegant, slatted look. The wood composite boards are guaranteed not to fade under the most extreme conditions, thanks to the co-extrusion process.

- The boards can also be stiffened with aluminium reinforcements
- Also available is the corner kit system for creating a completely free contour

Dark Grey

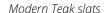
REF. 2341



REF. 2343













PREMIUM



As a result of extensive research and development, our Premium boards are guaranteed protected against insects and termites. They are insensitive to the sun's UV and are therefore guaranteed for 20 years against fading and staining.

A thin layer of polymer protects the entire surface to ensure a perfect seal.

• These boards can also be stiffened with aluminium reinforcements



Teak

REF. 2315

REF. 2317





REF. 2316

REF. 1726









Warmth and modernity define the Combo collection. Mix anthracite aluminium slats with WPC boards to create a bright contrast or a subtle play of textures.

IN POSSIBLE COMBINAISON WITH:



REF. 1234



lpe

REF. 1235

REF. 1232

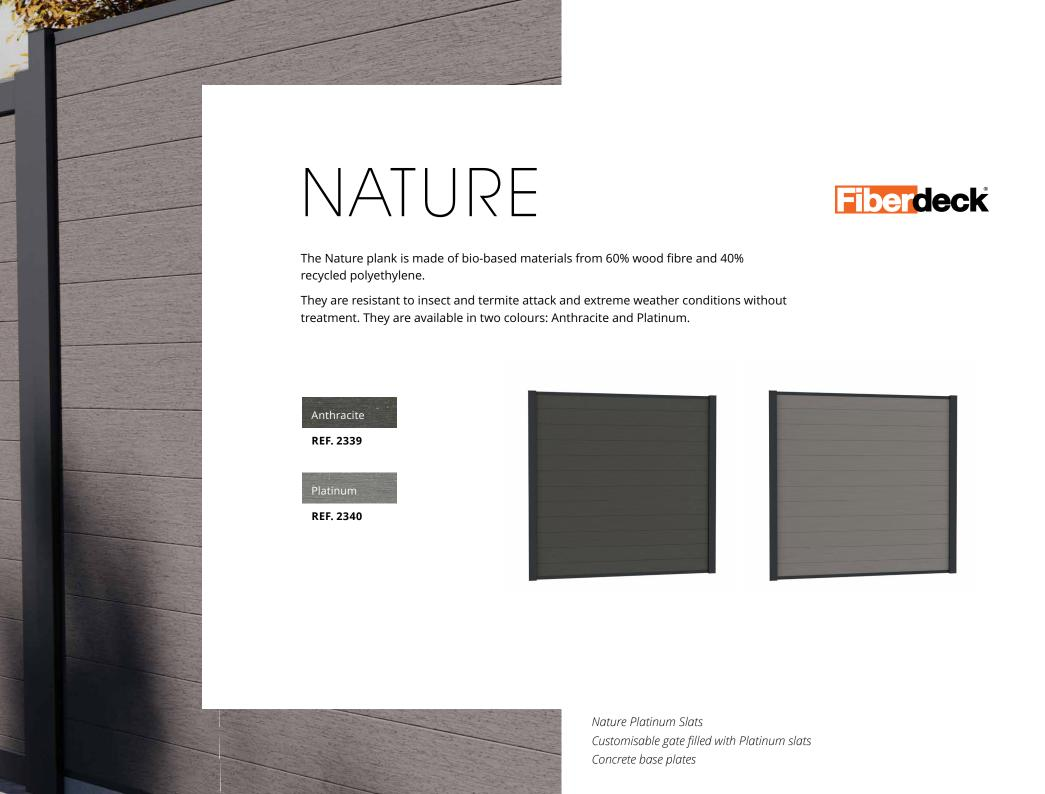
REF. 1233

















For the most modern environments, opt for HPL panels. Used by architects to clad the facades of ever more audacious buildings, this material will naturally find its place on a rooftop, a terrace or any contemporary environment.

Empire Slate

Ref. 2528 (horizontal) Ref. 2705 (vertical)

Eternal Iron

Ref. 2529 (horizontal) Ref. 2706 (vertical)















CRIOS



A breathtaking view of a dewy sky. A moment that will remain frozen for eternity. Crios is a laser-cut aluminium set, the pattern of which will evoke a giant set of bricks that will let the light and the landscape through while providing privacy.

- The perimeter frame elements ensure perfect integration with the panel and a perfect finish
- A wall plate support is also available for fixing to a wall without grouting or cracking, which distributes the fixing forces



CRIOS VERTICAL DECOR H 1820 x L 584 mm Ref. 2532



CRIOS HORIZONTAL DECOR H 300 x L 1750 mm Ref. 2531







Intertwined with lines of varying thickness, the Hera decor is remarkably balanced and will look good in the city as well as in the country.

• The decors are offered with a grooved aluminium frame that fits perfectly on the aluminium or composite slats and in the rebates of the posts



HERA VERTICAL DECOR H 1820 x L 584 mm Ref. 2333



HERA HORIZONTAL DECOR H 300 x L 1750 mm Ref. 2334











An orange light that tears through our Paxos sets, forming a subtle and regular shadow play.

• The 3mm thick, powder-coated decors are delivered with an aluminium frame which is assembled on the aluminium or composite slats and in the posts





PAXOS HORIZONTAL DECOR H 450 x L 1750 mm Ref. 2336

PAXOS VERTICAL DECOR H 1820 x L 875 mm Ref. 2335



LAMA



The surprisin effect of the Lamia decor is reminiscent of foam on the sea, even in the middle of the desert. Thanks to its powder-coated aluminium structure, the Lamia collection will last for years.



LAMIA VERTICAL DECOR H 1820 x L 584 mm Ref. 2534

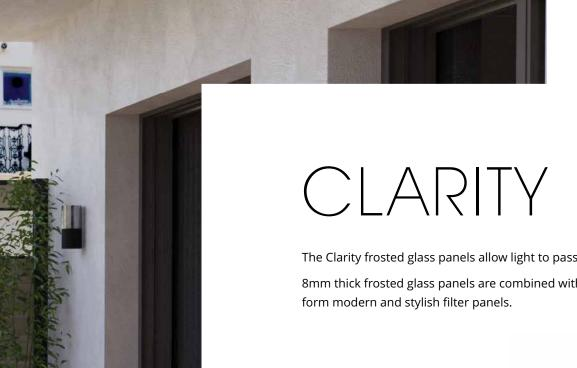


LAMIA HORIZONTAL DECOR H 300 x L 1750 mm Ref. 2533











The Clarity frosted glass panels allow light to pass through while maintaining privacy.

8mm thick frosted glass panels are combined with composite or aluminium slats to



FROSTED GLASS PANEL 8 X 300 X 1780 mm **Ref. 2535** 8 X 450 X 1780 mm Ref. 2536







Premium light grey slats and 300mm high frosted glass panel

OPEN



In full-height panels to accommodate climbing plants or as an openwork finish on solid panels, OPEN slats are installed using suitable wedges to ensure a perfect finish.

- Qualicoat certified, the aluminium slats, as well as the posts and decorations, are powder coated (RAL7016). They therefore have excellent durability and good resistance to the elements.
- Slats and wedges are available in 2 heights and adjustable in width, allowing the opening level to be adapted
- They also allow a certain level of shading to be maintained while still allowing the wind to pass through. The effect is remarkable on a low wall

Anthracite



Aluminium Slats 21 x 100 x 1780mm + cales **Ref. 2522 / Ref. 2525**



Aluminium Slats 21 x 45 x 1780mm + cales **Ref. 2523 / Ref. 2524**

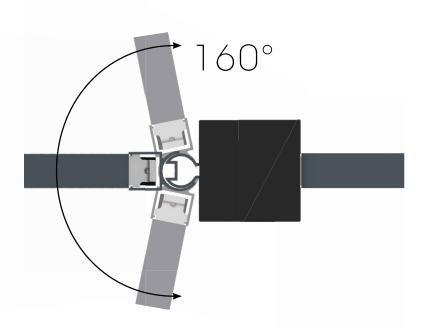




POSTS

The quality and strength of the structural elements are at the heart of Boston's engineering.

The posts are the best example of this. The H-shaped profile naturally allows for a straight or 90° bifurcated course. The thickness of the aluminium is up to 2.2mm.



NEW IDEAS ANGLE POST

The rebate of the posts already accommodates rails and finishing profiles, and now an innovative pivot system.

An axis is clipped into the rebate of the post, and the pivot slides over it. The pivoting part will receive the slats like a normal post. It is possible to create angles from 10° to 170°. The whole is held in position with the associated screws and closed with a specially designed cap.



High streamlined hinge adjustable



Reinforced sealing post with 90x90mm section. Thickness 4mm
Associated with profile Ref. 1278, it allows the wicket to be inserted into

the fence without an additional post

Adjustable crapaudine Pivot on bearing







Mortise reversible bolt lock



Stopper with keeper adaptable

GATES

The Boston system allows you to match fences and openings with a wide range of gates.

The pre-filled gates have the dimensions 980*1830mm. They are filled with Aluminium, Premium or HPL panels. They are filled with the same materials as the fence, for a perfect match. The lock is integrated in the gate frame.

FEATURES

- Aluminum frame painted anthracite RAL7016 Dimensions 980x1830mm or 1200x1830mm
- 80x50mm vertical uprights, horizontal crossbars 80x40mm
- Width adjustment possible: 120cm maximum.
- Right or left hand opening, pull or push



Anthracite Ref. 2541



Dark Grey **Ref. 2537** Light Grey **Ref. 2538**

lpe **Ref. 2539** Teak **Ref. 1240**



Empire Slate **Ref. 2542** Eternal Iron **Ref. 2543**



CUSTOMISABLE GATE

Opting for a wicket door frame allows you to adjust the width of the door exactly for any opening up to 120cm, and to customise the filling by purchasing the slats separately. The lock is integrated in the wicket door frame.

The gate frame is available in two sizes:

- 980x1830mm **Ref. 2698**
- 1200x1830mm **Ref. 2697**

FASTENERS AND HARDWARE

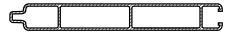
- Wicket door hardware, sold separately for pre-filled wickets and fillable wickets. Includes handles, top hinge, catch, stop, lock cylinder **Ref. 2544**
- A steel post with a section of 90x90mm and an unequalled thickness of 4mm **Ref. 2327**
- Hinge to be fixed on a wall or post, if the clamp is not suitable (e.g. loose floor) **Ref. 2670**



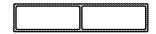


ALUMINIUM

Qualicoat certified, the aluminum slats, like the posts and the decorations are epoxy powder coated (RAL7016). They thus benefit from excellent resistance over time and good resistance to bad weather. These slats combine harmoniously with composite slats and decors to create structured patterns.



21 x 150 x 1780 mm



21 x 100 x 1780 mm



21 x 45 x 1780 mm



21 x 150 x 1780 mm

Ref. 2188

21 x 100 x 1780mm

Ref. 2522

21 x 45 x 1780mm

Ref. 2523

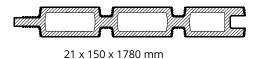


MODERN

Using the same technology as PREMIUM boards, these wood composite boards are also guaranteed against fading under the most extreme conditions. Conditions. They have a very modern look with a very contemporary mock-slat appearance.

Available in a choice of 2 colours: Teak and Dark Grey.

These slats can also be stiffened with aluminium reinforcements.













Ref. 2343

Ref. 2341



PREMIUM

The latest co-extrusion technology ensures that these composite wood planks are not only guaranteed against insect and termite attack, but also against the sun's UV rays and are therefore guaranteed for 20 years against fading and staining.

A thin layer of polymer protects them over the entire surface to ensure a perfect seal. Finally, to give the fence extra strength, the slats can be stiffened with aluminium reinforcements.









Dark Grey

lpe


Teak



Ref. 2315

Ref. 1726

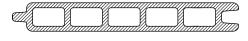
Ref. 2317



NATURE

NATURE wood composite slats are made of bio-based materials from 60% wood fibres and 40% recycled polyethylene. They are naturally resistant to insect and termite attack and extreme weather conditions without treatment.

They are available in two colours: Anthracite and Platinum.



21 x 150 x 1780 mm





Anthracite

Platinum

Ref. 2339



HPL

HPL is a composite material made of paper impregnated with thermosetting resin, heated and pressurised. Perfectly suited for outdoor use, the decorations applied to the sides are also resistant to UV and stain resistant...

8 x 430 x 1770 mm / horizontal

Empire Slate

Eternal Iron

Ref. 2528

Ref. 2529

8 x 650 x 1800 mm / vertical

Empire Slate

Eternal Iron

Ref. 2705







Collection : **Fantasy**Slats : **Premium Dark Grey**

Decor : **Hera** Pose : **vertical**



Collection : **Fantasy**Slats : **Premium Dark Grey**

Decor : Crios Pose : **horizontal**



Collection : Fantasy

Slats: Premium Dark Grey

Decor : Paxos Pose : **horizontal**



Collection : **Fantasy** Slats : **Premium Dark Grey**

Decor : Lamia

Pose: vertical & horizontal



Collection : Combo

Slats: mix Alu / Premium

Light Grey



Collection : Combo

Slats: mix Alu / Premium

Light Grey

Accessories : **Spot Lakka**



Collection : Combo

Slats: mix Alu / Premium

Light Grey



Collection : Combo

Slats: mix Alu / Premium

Light Grey



Collection : **Open**Slats : **Mix Alu / Open**



Collection : Open
Slats : Mix Alu / Premium
Dark Grey



Collection : **Open**Slats : **Mix Alu / Premium**

Dark Grey




Collection : **Clarity**Slats : **Premium Dark Grey**Pose : **horizontal**



Collection : **Urban**Slats : **HPL Empire Slate**Pose : **Horizontal & vertical**




Collection: **Urban / Clarity**Slats: **HPL Eternal Iron**Pose: **horizontal**



Collection : **Open** Slats : **Aluminium**

Pose: horizontal on low wall



Collection : **Urban**Slats : **HPL Empire Slate**Pose : **horizontal on low wall**

STRUCTURE & ACCESSORIES



ALUMINIUM POST (H OU U) 75 X 75 MM

L 124 cm **Ref. 2202** L 190 cm **Ref. 2546** L 250 cm **Ref. 2547** L 300 cm **Ref. 2337**



POST CAP

75 x 75 mm Ref. 2658



JEU DE CALES

15 mm (66 pcs) **Ref. 2524** 30 mm (30 pcs) **Ref. 2525**



POST ANCHOR

120 x 120 x 200 mm Ref. 2497



CONCRETE BASE

35 x 200 X 1780 mm Ref. 1199



FINITION PROFILE L 190 cm Ref. 2620 L 234 cm **Ref. 2576**



START/END PROFILE

25 x 30 x 1750 mm Ref. 2644


SET OF 4 CONNECTORS FOR TOP/BOTTOM RAILS Ref. 2645



WALL PROFILE

28 x 24 x 1900 mm (2 pcs) **+ 12 SCREWS** 4,8 x 16 mm Ref. 2647

PROFILE MONTAGE SET Ref. 2646



METAL REINFORCEMENT FOR FENCE 12X20MM - 1.75M (3PCS)












WALL ANCHOR SUPPORT Ref. 2651

KIT FOR ANGLE POST Ref. 2648

POST FOR GATE 90 x 90 x 2750 mm **Ref. 2327**

PVC CAPS Ref. 1784 HORIZONTAL HPL KIT Ref. 2530 VERTICAL HPL KIT Ref. 2659



LAKKA LIGHT 100X100 6W-220V WARM WHITE100 x 100 x 100 mm **Ref. 2332**

PANELS



ALUMINIUM FENCING BOARD 21 x 150 x 1780 mm **Ref. 0868** 21 x 100 x 1780 mm **Ref. 1197** 21 x 45 x 1780 mm **Ref. 1198**



WPC FENCE BOARD NATURE 21 x 150 x 1780 mm Anthracite Ref. 1237 Platinum Ref. 1236



WPC FENCE BOARD PREMIUM21 x 150 x 1780 mm

Dark Grey **Ref. 1232** | lpe **Ref. 1233**Teak **Ref. 1234** | Light Grey **Ref. 1235**



WPC FENCE BOARD MODERN 21 x 150 x 1780 mm Teak Ref. 1121 Dark Grey Ref. 1118



PANELLING HPL 1770 X 430 X 8 MM Empire Slate Ref. 2528 Eternal Iron Ref. 2705 650 X 1800 X 8 MM Empire slate Ref. 2529 Eternal Iron Ref. 2706

GATES



GATES
980 x 1830 mm
Ipe Ref. 1261-2539 | Teak Ref. 1262-2540
Light Grey Ref. 1260-2538 | Dark Grey
Ref. 1259-2537 | Aluminim Ref. 1263-2541



URBAN GATE 980 x 1830 mm Empire Slate **Ref. 1264-2542** Eternal Iron **Ref. 1265-2543**



HARDWARE FOR GARDEN DOOR Ref. 2544



DOOR FRAME 980x1830mm **Ref. 1267-2698** 1200x1830mm **Ref. 1430-2697**



TOP / BOTTOM GATE HINGE Ref. 2670

DECORS









CRIOS HORIZONTAL DECOR H 300 x L 1750 mm Ref. 2531

PAXOS HORIZONTAL DECOR H 450 x L 1750 mm Ref. 2335

LAMIA HORIZONTAL DECOR H 300 x L 1750 mm Ref. 2533

HERA HORIZONTAL DECOR H 300 x L 1750 mm Ref. 2333



PAXOS VERTICAL DECOR H 1820 x L 875 mm Ref. 2335



LAMIA VERTICAL DECOR H 1820 x L 584 mm Ref. 2534



HERA VERTICAL DECOR H 1820 x L 584 mm Ref. 2335



CRIOS VERTICAL DECOR

H 1820 x L 584 mm

GLASS PANEL 8 X 300 X 1780 mm **Ref. 2535** 8 X 450 X 1780 mm **Ref. 2536**

